Role of the PA SHPO: Your One Stop Resource

2017 PENNSYLVANIA HISTORICAL AND MUSEUM COMMISSION









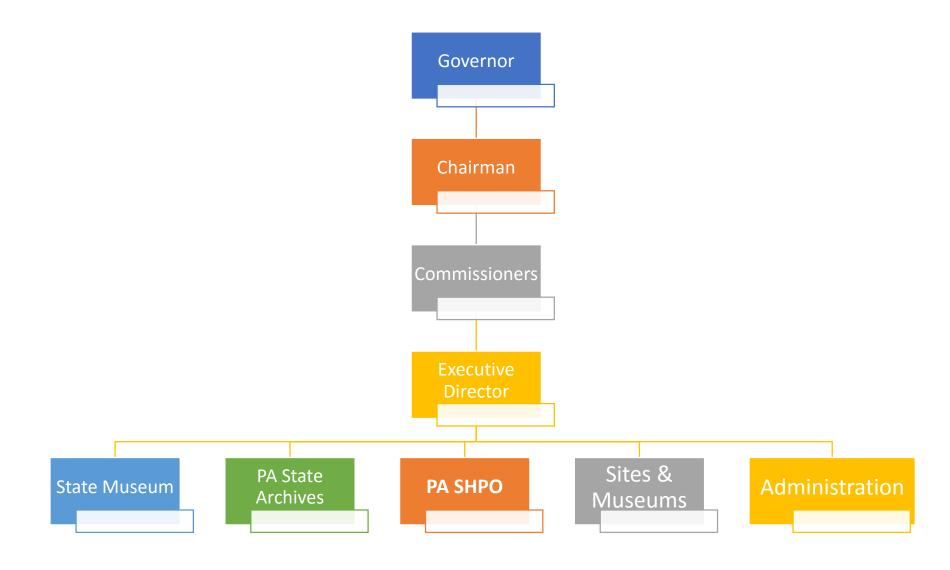




PHMC

- Historic Sites and Museums
- Pennsylvania State Archives
- State Museum of Pennsylvania
- State Historic Preservation Office









PA SHPO administers Pennsylvania's Federal & State Historic Preservation Programs

National Register of Historic Places
Federal Historic Tax Credits

Federal Project Review

Certified Local Governments

Education, Training & Outreach

CRGIS

State Historical Marker Program

State Historic Tax Credits

State Project Review

Covenant Review

GOS Museum Grants

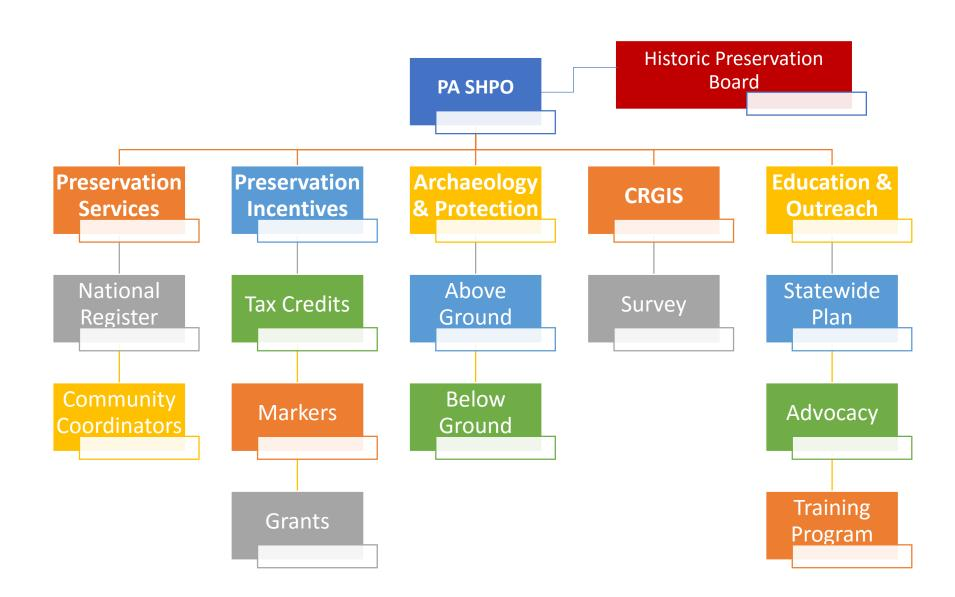
Keystone Historic Preservation Grants

Plus...

Federal Hurricane Sandy Grant
Federal Research &
Documentation Grants

Community Technical Assistance Preservation Planning Assistance









Eastern Region

Community Preservation Graeme Park Office Cory Kegerise ckegerise@pa.gov (215) 219-3824

Historic Structures Review
Emma Diehl
emdiehl@pa.gov
(717) 787-9121

Archaeological Review Mark Shaffer mshaffer@pa.gov (717) 783-9900

National Register Review April Frantz afrantz@pa.gov (717) 783-9922





Statewide Program Contacts

SHPO Director

Andrea MacDonald; amacdonald@pa.gov; 717-787-4215

Federal/State Tax Credits

Scott Doyle; midoyle@pa.gov; 717-783-6012

Keystone Grants and Covenants

Karen Arnold; kaarnold@pa.gov; 717-783-9927

PHMC Historical Markers

Karen Galle; kgalle@pa.gov; 717-705-4266

Project Reviews for HUD Small Communities

Pamela Reilly; preilly@pa.gov; 717-720-1441

Cultural Resources GIS

Administration: Noël Strattan; dstrattan@pa.gov; 717-214-6572

Education & Outreach

Shelby Weaver Splain; ssplain@pa.gov; 717-574-8232

File Manager/Research Assistance

Alison Oskam; aloskam@pa.gov; 717-783-0395



National Register of Historic Places

The Nation's official list of cultural resources worthy of preservation

- Established in 1966, maintained by NPS, managed in Pennsylvania by PA SHPO
- Districts, sites, buildings, structures, and objects (historic properties) that are significant in American history, architecture, archeology, engineering, and culture.
- To be listed, historic resources must:
 - Be 50 years old or older
 - Retain integrity
 - Meet one or more Criteria
 - Meet a Criteria Consideration
- Nominations can take 18-24 months







National Register of Historic Places

Determinations of Eligibility (DOE)

- Before listing a property, PA SHPO evaluates its eligibility for listing in the National Register with HRSF
- Determinations made by committee on a regular basis
- DOEs that are 5 years old + require re-evaluation
- DOEs are shown in CRGIS
- DOEs also play a role in Project Review and Keystone grants





Historic Contexts/ Multiple Property Documentation Forms

Contexts:

- Information and perspective about related properties organized by theme, place, and time
- Required for both our Resource Survey Forms and National Register nominations
- Establishes the framework for evaluating significance

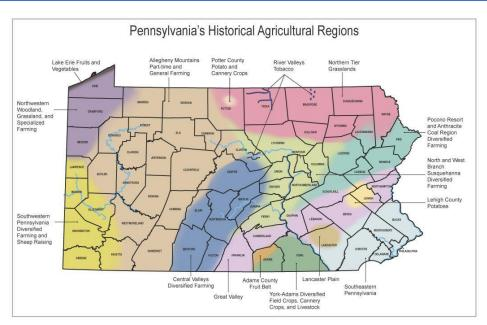
MPDFs:

- They are not an actual listing, or a district nomination
- Provides a "cover" or an umbrella context and registration requirements that can be used to streamline future nominations and eligibility evaluations
- A property doesn't need to be listed under an MPDF
- If it is, it must be shown to be important in order to be eligible



Topics

- Agriculture
- Architecture
- Community Planning and Development
- Conservation
- Education
- Engineering
- •Ethnic Heritage
- Exploration and Settlement
- Health and Medicine
- •<u>Industry</u>
- Military
- Performing Arts
- Religion
- Social History
- Transportation




Additional Resources

- •National Register Bulletin: How to Complete the National Register Registration Form, <u>Section V: How to Evaluate a Property within its Historic Context</u>
- •SHPO Historic Context Guidelines: <u>How to prepare a</u> <u>Historic Context for Individual Properties and Historic</u> <u>Districts</u> (PDF)





Federal Historic Tax Credit Program



- Available to private property owners
- 20% credit based on the cost of the project
- Property must be listed in the National Register
- Have income producing use:
 - √ Shops
 - ✓ Restaurants
 - ✓ B-and-B inns
 - ✓ Offices
 - ✓ Apartments





Pennsylvania's Historic Preservation Tax Credit Program

Information available on DCED website

www.newpa.com/hptc

- Provides 25% state tax credit for rehabilitating an incomeproducing property
- \$3 Million in Credits Available
- Credits Limited to \$500,000 per taxpayer
- Application process same as the one used for RITC projects, reviewed by PHMC/PA SHPO





Federal & State Project Review National Historic Preservation Act & PA History Code

- Project review staff advise and assist federal & state agencies in carrying out their responsibilities under Section 106
- Federal Projects: Section 106 of the National Historic Preservation Act and its implementing regulations at 36 CFR Part 800
- State Projects: The State History Code is the applicable state law and applies to the following types of projects:
 - ✓ Projects on Commonwealth land or involving Commonwealth property
 - ✓ Projects requiring state licensing, funding, or permitting
 - ✓ Projects being undertaken by Commonwealth agencies or instrumentalities of the state
- Best to initiate consultation for environmental review during preliminary project planning before designs are finalized





Local Preservation Planning Certified Local Government Program

- Administered by the National Park Service (NPS) in collaboration with the PHMC
- Local governments and their preservation programs must be certified by the NPS
- Offers technical assistance and federal funding directly to local governments to establish and manage local historic district ordinances





Local Preservation Planning Community Preservation Coordinators

- Assist in the delivery of all of the BHP's programs
- Primary responsibilities are centered around advising local governments, community organizations, and individuals about historic preservation practice
 - ✓ Specifically, Certified Local Government Program
 - ✓ Advisor to HARBs, Historical Commissions, Heritage Areas, etc.
- Participate in big picture initiatives
 - ✓ Long Range Transportation Planning
 - ✓ Training and Educational Programs
 - ✓ Communication/ Public Outreach





Local Preservation Planning Community Preservation Coordinators

- Matchmaker/Translator
 - ✓ Connecting individuals/groups with the right resources and partners
 - ✓ Helping constituents understand jargon
- Problem Solvers
 - ✓ Field questions on wide variety of issues
 - ✓ Local liaison for program staff
 - ✓ Conflict resolution
 - ✓ Other duties as assigned



PHMC Keystone Historic Preservation Grants

- Public Grants for Historic Preservation
- Property or district must be eligible or listed in the National Register
- 50/50 Cash Match & Reimbursable Grants
- Planning Grants
- Construction Grants
- Early March Deadline





Cultural Resources GIS

- Online database and mapping tool
- Known historic and archaeological resources
- Planning and project review surveys
- Three levels of access:
 - Public
 - Planner: professional who develops or reviews project plans that have the potential to affect cultural resources
 - Archaeologist: any one who meets the Secretary of the Interior's Standards as an archaeological professional





Historical Marker Program

Who can nominate?

 Individuals, private organizations, local/county governments and public agencies

What can be nominated?


 Person, place, event, or innovation of statewide and/or national historical significance.

When?

Nomination deadline is December 1.

Then What?

- Nominations reviewed by experts from across the state.
- PHMC Commissioners give official approval
- The nominator and/or local sponsor is responsible for the cost of marker production and marker installation.






Standards for the Treatment of Historic Properties

- 4 Standards developed by NPS
- Common-sense principles in nontechnical language
- Promote consistent preservation practice
- Applies to buildings, sites, structures, objects, and districts
- Relevant to:
 - ✓ Keystone grants
 - ✓ Historic tax credit projects
 - ✓ Project review
 - ✓ Local district reviews

Preservation
Restoration
Reconstruction
Rehabilitation






Preservation

• Focuses on the maintenance and repair of existing historic materials and retention of a property's form as it has evolved


over time





Restoration

 Is undertaken to depict a property at a particular period of time in its history, while removing evidence of other periods







Reconstruction

 Recreates vanished or non-surviving portions of a property for interpretive purposes





Rehabilitation

 Acknowledges the need to alter or add to a historic property to meet continuing or changing uses while retaining the property's historic character









About the Tax Incentives

Incentives

A Guide to the Federal Historic Preservation Tax Incentives Program for Income-Producing Properties

Annual Report


Program Regulations -36 CFR 67

Certification Application

Check the Status of Your Project

This database is best read with Internet Explorer 5 and above and Netscape 6 and above browsers.

Program Administration



www.nps.gov/hps/tps



Tech Notes

Home | TPS | HPS | Links to the Past | ParkNet | U.S. Department of the Interior | FirstGov | Private | Pr

of many historic commercial buildings. It also plays a crucial role in a store's advertising and merchandising strategy to draw customers and increase business. Not surprisingly, then, the storeforn has become the feature surprisingly, then, the storeforn has become the feature strategy of the strateg

As more and more people come to recognize and appreciate the architectural heritage of America's downtowns. however, a growing interest can be seen in preserving the historic character of commercial buildings. The sensitive rehabilitation of storefronts can result not only in increased business for the owner but can also provide evidence that downtown revitalization efforts are succeeding (see figure 1).

Once a decision is made to rehabilitate a historic commercial building, a series of complex decisions faces the owner, among them:

- if the original storefront has survived largely intact but is in a deteriorated condition, what repairs should be undertaken?
- if the storefront has been modernized at a later date, should the later alterations be kept or the building restored to its original appearance or an entirely new design chosen?
- if the building's original retail use is to be changed to office or residential, can the commercial appearance of the building be retained while accommodating the new use?

This Preservation Brief is intended to assist owners, architects, and planning officials in answering such questions about how to evaluate and preserve the character of historic storefronts. In so doing, it not only addresses the





Figure 1. Inappropriate storefront alterations over the years—metal cladding, oversized signs and canopies—have detracted from the character of this historic district in Van Buren, Arkansas, A carefully considered rehabilitation plan for Main Street, including the removal of poorly designed signs, lake fronts and the selection of an appropriate exterior paint color palette, serves to enhance the visual environment and preserves the district's sense of time and place. Photo above: Bob Dunn: Druwing, David Fitts



Thank You!

FOR MORE INFORMATION ABOUT OUR PROGRAMS, VISIT

http://www.phmc.pa.gov/Preservation